

LPG Detector-Transmitter E2638-LPG SONIC-ADD-MC2













Features

- Easy to install robust enclosure
- NPT 3/4" connector for pipe-in-pipe detection
- Two analog outputs settable to 4-20 mA or 0-10 V
- RS485 Modbus RTU digital interface
- Relay option
- LCD indicator option

Specifications

Typical detection range

Response time T90

Maintenance interval

Operating conditions

Sensor lifetime

Resolution

Enclosure

Detected gases butane, hydrogen, methane, propane

Default calibration propane C₃H₉

Sensor type catalytic bead (pellistor)

option: metal oxide semiconductor (MOS)

Sampling method diffusion

> pellistor sensor MOS sensor 0...100% LEL 0...100% LEL 1% LEL 0,1% LEL 8 s ca. 60 s > 2 years > 5 years 3...6 months 12 months

< 95% RH non-condensing; 0,9...1,1 atm; explosion safe areas non-aggressive atmosphere normal ambient oxygen level avoid strong mechanical shock,

-30...+70 °C

vibrations or EMI

-20...+60 °C

avoid exposure to corrosive gases

Signal update every 1 second

Self-diagnostics full functionality check at start-up

Warm-up time

Power supply 11...30 VDC, 24 VAC or 90...265 VAC

Power consumption < 2 VA

Digital interface RS485, Modbus RTU protocol Analog outputs $2 \times 4-20$ mA / 0-10 V, user settable Output scale width recommended: 20-100% of the range; > 10 × resolution in any case

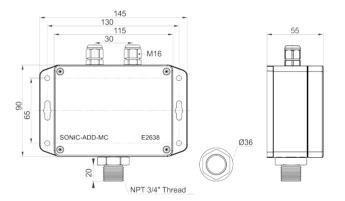
grey ABS plastic, wall mount,

protection class IP65

Dimensions H90 × W145 × D50 mm (housing only) Operating environment industrial indoor and outdoor locations

male NPT 3/4" connector Process connection

Dimensions



Additional options

Self-test button triggers both relays simultaneously;

push-button switch

Relay outputs

Output relays 2 × SPST relays (closing contact),

250 VAC / 30 VDC, 5 A max

Default alarm set-points

(set /release)

RE1 (LOW): 20% LEL;/ 16% LEL RE2 (HIGH): 50% LEL / 40% LEL

Alarm signalling

Visual red and green LEDs

Acoustic buzzer 85 dB

LCD indicator

0...+50 °C Operating temperature Display dimensions 72 × 36 mm Number of digits 3.5 7-segment

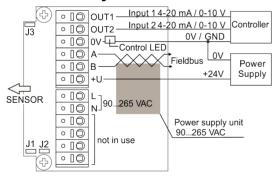
Character height 14 mm Other features Backlight

Note: only one analog output is available for a version with LCD

Version with LCD indicator

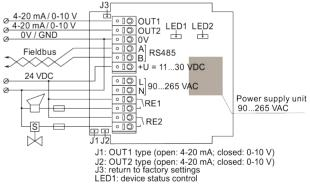


Connection diagram for versions without relays



- J1: OUT1 type (open: 4-20 mA; closed: 0-10 V) J2: OUT2 type (open: 4-20 mA; closed: 0-10 V) J3: return to factory settings
- Note: for 24V versions only one terminal block is mounted

Connection diagram for versions with relays



- LED2: power indication*
 *only for enclosures with LED indicators